Displaying Holiday Cards


We love receiving holiday cards from family and friends. It's the time of year to catch up on people's lives and each and every card is opened with great anticipation.

Instead of putting all the cards into a bowl or basket, we like to hang them where they can be seen.

The butler's pantry, which sits between the dining room and breakfast room has the perfect window which looks out to the northern part of our property. In order to get to the kitchen from the front door, you need to walk through this sweet room and therefore, placing the cards here makes perfect sense.



<u>Ballard Designs</u> sells this button garland, called <u>Marianna Button Garland</u> in a set of 3-9 foot sections for \$35.00. The wafer-thin buttons are made of capriz shells and are softly iridescent.





One 9 foot section fit perfectly around this small window.







A small hole punch to the corner of the card, add string and it is ready to hang!









This location is also the perfect place for my Santa/reindeer folk art balance toy.



What do you do with your holiday cards?

Mary